

PREMIUM MUSIC EXPERIENCE

Account Opening Guide via OCBC Mobile

Gift Program - Tanda Hadiah (IDR) – Konven



Watching concerts **just got easier**Reservation from **OCBC Mobile**



I'm **not a customer** of OCBC

Click Here

I'm a **customer** of OCBC

Click Here



I'm not a customer of OCBC

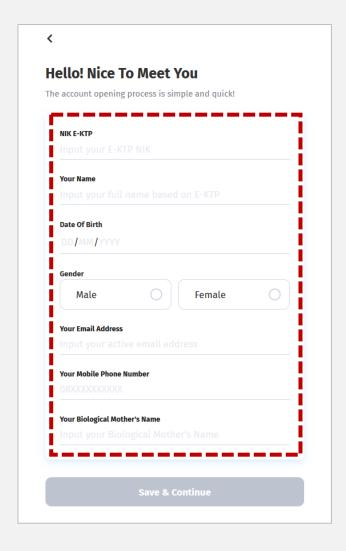
Ol Select Register and Click I don't have an account yet



O2 Select open Nyala by OCBC and choose Create Account & Activate Nyala



O3 Complete Data, choose card type, and respondent address



04 Data Verification,

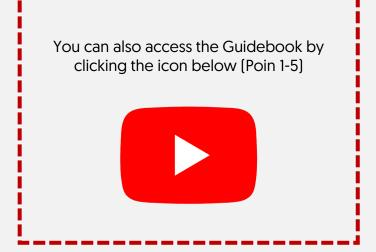
if you are at the branch, the verification will be assisted by Customer Service



os Account Number & User ID will be sent to the registered email. Log in to OCBC Mobile with a temporary password, then set the login password and transaction password



Of After account opening is successful, make an initial deposit & activate your debit card.






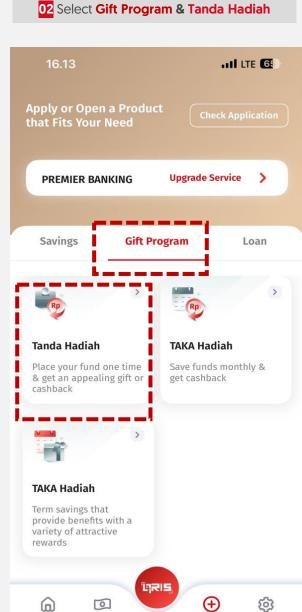
If the Tanda 360 Plus Digital Account is already active on OCBC Mobile, continue to the following step...



I'm a **customer** of OCBC



01 Select Apply



Home

Financial

Scan

Apply

Settings





Tanda Hadiah

Put your balance in Bank and get cashback or exclusive gifts.

Enjoy these benefits:

Tanda Hadiah

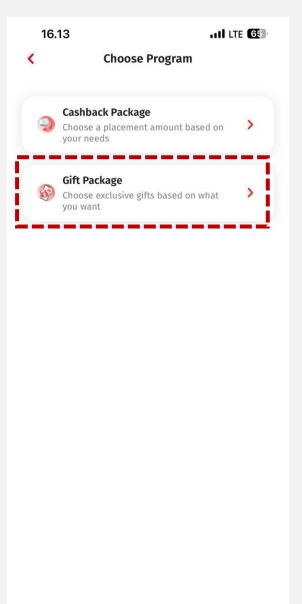
Place your fund one time & get an

appealing gift or cashback

- 1. Choose a competitive cashback amount or exclusive gifts based on what you want
- 2. Various choices of a balance deposit amount, starting from a 3-month tenure
- 3. Easy and fast application via OCBC mobile

*Exclusive program for Tanda 360 Plus savings owners

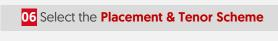
Continue

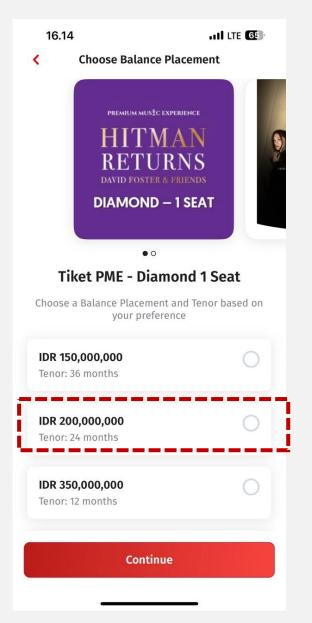


04 Select Program Gift Package

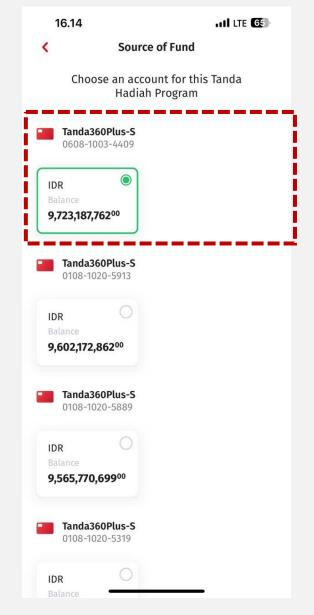




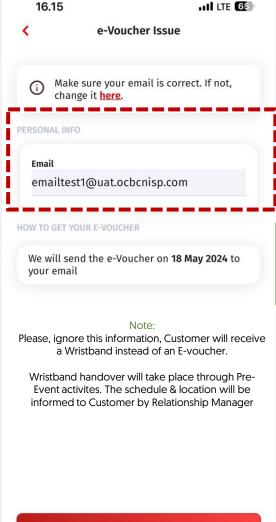




07 Select **Fund Source**








Continue


O9 Check Compliance Transaction Summary then Click Confirm



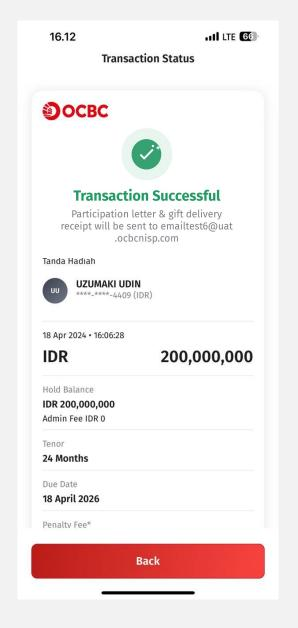
Read & agree to the Program's Terms & Conditions



11 Input PIN



12 Save the Transaction Status



PREMIUM MUS C EXPERIENCE

